

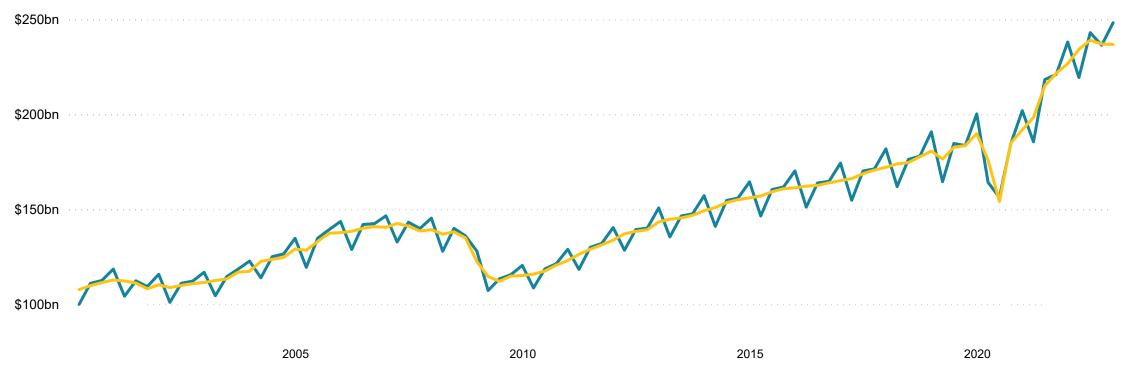
Tax Insights April 2023



Taxable Sales Over Time

In Q4 2022, taxable sales reached \$248.1 billion or \$236.7 billion seasonally-adjusted.

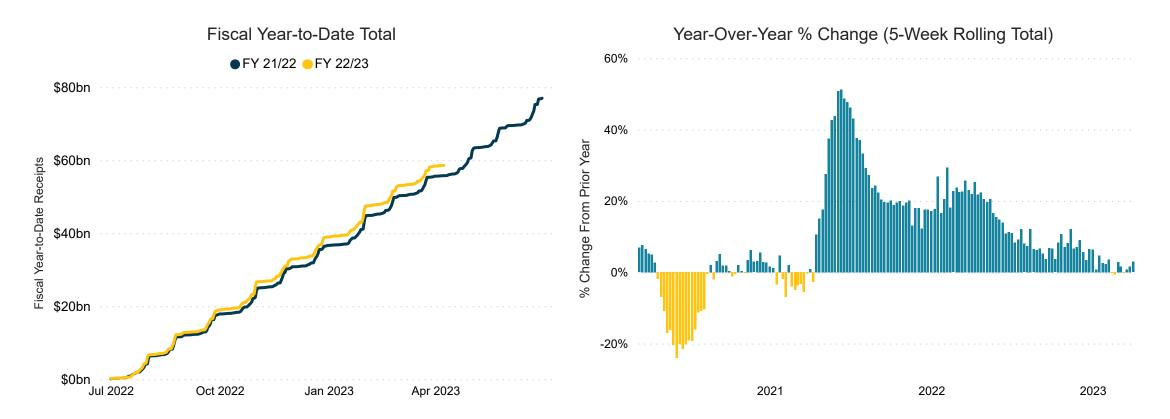
Unadjusted taxable sales



Seasonal adjustments generated using U.S Census Bureau's X-13 ARIMA-SEATS.

Sales & Use Tax: Overall Cash Receipts

Sales and use tax year-to-date cash receipts increased 5.0% from last fiscal year.



Data as of: 4/8/2023

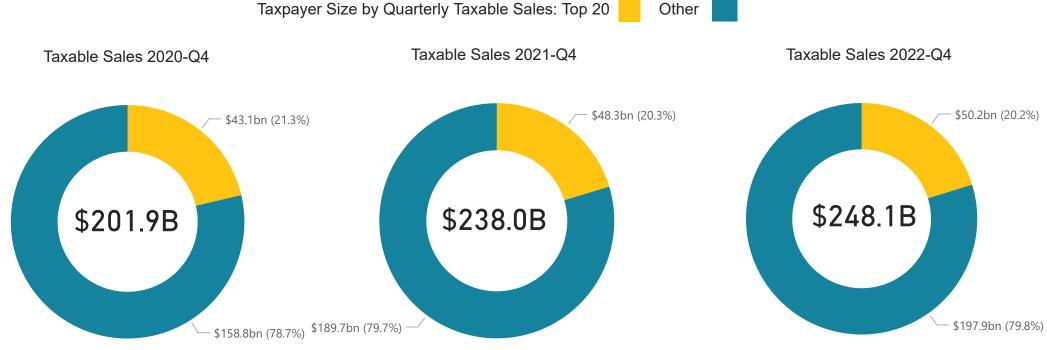
CALIFORNIA DEPARTMENT OF

Represents cash receipts (not tax return data). Excludes Department of Motor Vehicles payments, Franchise Tax Board payments, and other adjustments.



X AND FEE ADMINISTRATIO

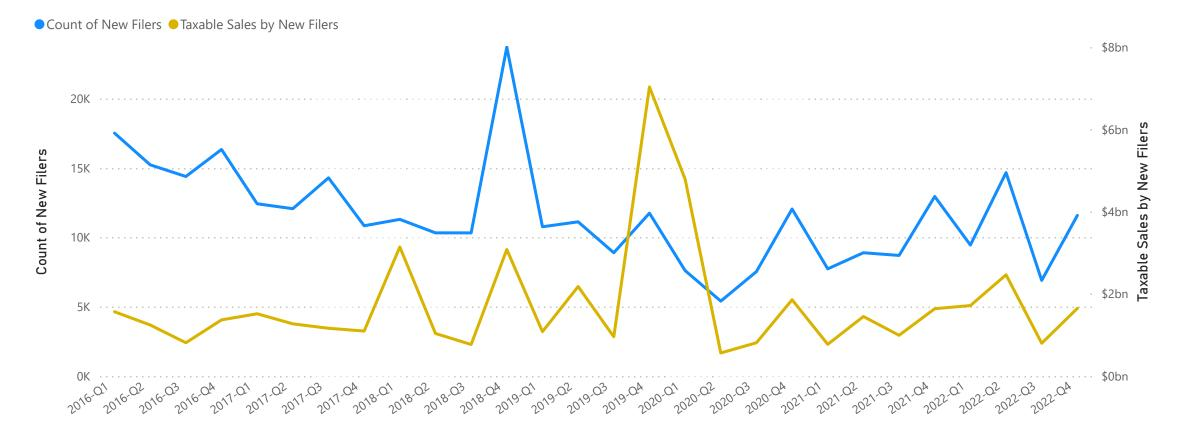
Concentration of taxable sales by the top 20 taxpayers fell slightly, from 20.3% in Q4 2021 to 20.2% in Q4 2022.



2022-Q4 data are preliminary. Totals do not include DMV and FTB payments.

Sales and Use Tax: New Filers and Taxable Sales

In Q4 2022, there were over 11,500 new filers reporting \$1.65 billion in taxable sales.



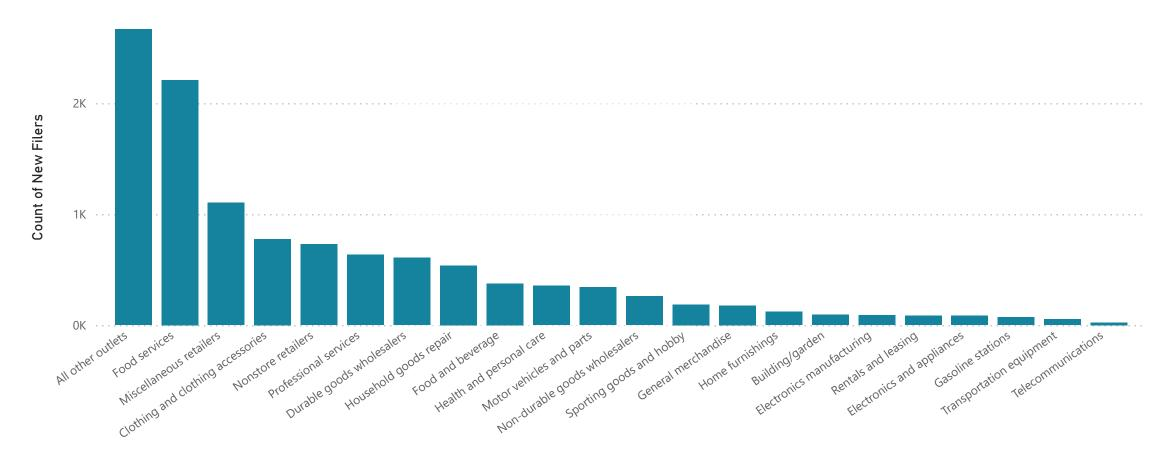
New filers include first time filers, changes of ownership, and existing filers that created a new account.

CALIFORNIA DEPARTMENT OF

New Filers: Count of Filers by Industry

In Q4 2022, all other outlets accounted for the largest increase in new filers.

X AND FEE ADMINISTRATIC



New filers include first time filers, changes of ownership, and existing filers that created a new account.



Sales and Use Tax: New Permits

In Q4 2022, the number of new sales and use tax permits were issued in quantities similar to pre-pandemic quarters.

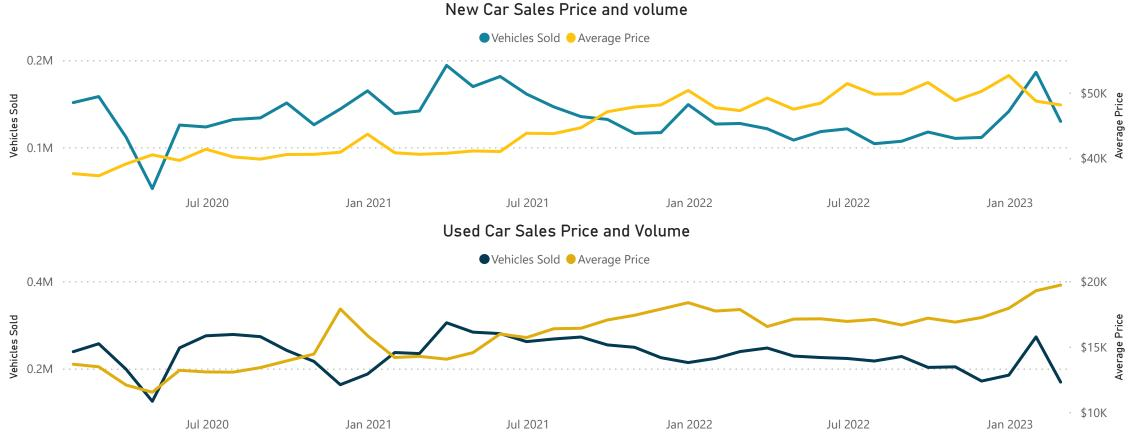


Seasonal adjustments generated using U.S Census Bureau's X-13 ARIMA-SEATS.

New and Used Vehicle Sales: Volume and Price

Volume of both new and used cars reached a high in January 2023, not seen since mid-2021.

CALIFORNIA DEPARTMENT OF



Data provided by Department of Motor Vehicles as of June 30, 2022. Used vehicles include both dealer and private party sales.



Additional Resources

CDTFA Open Data Portal <u>www.cdtfa.ca.gov/dataportal/</u> CDTFA Data Visualizations <u>www.cdtfa.ca.gov/dataportal/visual.htm</u> CDTFA Research and Statistics Email <u>research@cdtfa.ca.gov</u>



Additional Resources

The information provided herein is for general informational purposes only. The information is not advice, and should not be treated as such. CDTFA does not assume any legal liability or responsibility, either express or implied, for the accuracy, completeness, or usefulness of any information contained herein.

Publication 443-PPT (4-23)